



Fossils vs. Artifacts Activity: Fossils vs. Artifacts Name:

Directions: Sort the artifacts into piles by grouping them by an attribute. Write the attribute (such as color, material, or use) in at the top of each column. List the artifacts classified by the attribute in the column.

Instructions: Cut out the numbered images below. Put students into small groups, 3-4, and pass out the images. Ask the small groups to sort the pictures using the definitions of the 2 words into objects that are fossils and objects that are artifacts. Groups need to discuss why they put the picture into that category


























































Answer key:

- 1. Fossil
- 2. Artifact
- 3. Fossil
- 4. Fossil
- 5. Artifact
- 6. Artifact
- 7. Fossil
- 8. Fossil
- 9. Artifact
- 10. Fossil
- 11. Artifact
- 12. Fossil
- 13. Artifact
- 14. Fossil
- 15. Artifact
- 16. Artifact
- 17. Artifact
- 18. Fossil
- 19. Artifact